

# **Coriolis Mass Flow Meter**

For high pressure and hydrogen dispenser applications, up to 1000 bar



measuring monitoring analysing

# TMU-W
















KOBOLD companies worldwide:

AUSTRALIA, AUSTRIA, BELGIUM, BULGARIA, CANADA, CHINA, CZECHIA, FRANCE, GERMANY, GREAT BRITAIN, HUNGARY, INDIA, INDONESIA, ITALY, MALAYSIA, MEXICO, NETHERLANDS, PERU, POLAND, REPUBLIC OF KOREA, SPAIN, SWITZERLAND, THAILAND, TUNISIA, TURKEY, USA, VIETNAM

KOBOLD Messring GmbH Nordring 22-24 D-65719 Hofheim/Ts.

+49(0)6192 299-0 +49(0)6192 23398 info.de@kobold.com www.kobold.com





#### **Function**

The TMU-W product line was specially developed for hydrogen filling applications for dispensing stations.

During fuelling process, extremely high zero point and long term stability are required.

Its special design provides the highest possible stability and unrivalled measuring accuracy to the user.

Special materials and sophisticated engineering design methods such as FEM, CFD, FSI etc. were used to fulfil this task.

Optimized for use in slim hydrogen dispensers of the latest state-of-the-art generation.

#### **Technical Details**

Sensor system: TMU-W Coriolis dual-pipe design TMU-W004, TMU-W006

### Accuracy

Liquid: 0.1 % of actual flowrate

± ZP stability

Gas: 0.5 % of actual flowrate

± ZP stability

OIML R139:2018: Class 2 (only TMU-W004)

Wetted parts: 316TI/1.4571

Process connection: 6MF 9/16-18 UNF

optional: ½" NPT (f), Hofer %"

Sensor containment: 1.4301 stainless steel

Ambient temperature: -40 °C...+80 °C

-40 °F...+176 °F

(acc. to OIML R139: -40°C...+55°C)

Process temperature: -50 °C ...+60 °C

-58 °F...+212 °F

(acc. to OIML R139: -40°C...+55°C)

Process pressure: TMU-W004: max. 1000 bar

TMU-W006: max. 500 bar

Ingress protection: IP67 (EN 60529) / NEMA 6

#### **Certificates and Approvals**

ATEX / IECEx / UKCA: II 1/2G Ex ia IIC T2...T6 Ga/Gb

NEPSI: Ex ia IIC T2...T6 Ga/Gb

OIML: R139:2018

#### Coriolis Mass Flow Meter Model TMU-W



### **Available Transmitters UMC4 / UMC4-RM**

Transmitter mounting: Field housing

Remote mounted via junction box (½"NPT(f), M20x1,5) or connector (Harting Han® R23). IP67 (EN60529) / NEMA6 Rack mount design (RM)

remote via screw terminals. IP20 (to be mounted in min. IP54 ATEX certified protective cabinet)

Ambient temperature: -20 °C ... +60 °C

(acc. to OIML R139: -40°C ... +55°C)

Power supply:  $90...265 V_{AC}$ , 50/60 Hz (not for

OIML R139) 19...36 V<sub>DC</sub>

#### Outputs:

Each output circuit is galvanically isolated from each other

as well as to ground.

Analogue: 1x 4...20 mA, passive, with HART®

1x 4...20 mA, passive Mass flow, volume flow,

temperature.

Binary: passive via optocoupler

Pulse duration: 50 ms

adjustable range 0,1...2000 ms

Status: passive via optocoupler

Forward-/Reverse, MIN/MAX flow rate, MIN/MAX temperature, alarm, second pulse output (phase shifted

to pulse 1 by 90°).

### Certificate and Approvals for UMC4 / UMC4-RM



### Field housing:

ATEX / IECEx: II (1)2G Ex d [ia Ga] IIC T4-T3 Gb NEPSI: Ex db [ia Ga] IIC T4/T3 Gb

Terminal compartment: Ex d

Type of protection signal output:Ex [ia Ga] intrinsically safe

non-intrinsically safe



### Rack mount design (RM):

ATEX / IECEx: II (1)3G Ex ec [ia Ga] IIC T6..T3 Gc (to be mounted in min. IP54 ATEX certified protective

cabinet)

Type of protection signal output:

- Ex [ia Ga] intrinsically safe
- non-intrinsically safe

### Measuring ranges:

TMU-W004: max. 4 kg/min  $H_2$  ( $P_{nom}$  1000 bar),

with OIML R139:2018 approval

TMU-W006: max. 16 kg/min H<sub>2</sub> (P<sub>nom</sub> 500 bar)





# Necessary data for the sizing of the meter

| Medium:                            |         |         |         |      |
|------------------------------------|---------|---------|---------|------|
|                                    | Nominal | Minimum | Maximum | Unit |
| Flow rate:                         |         |         |         |      |
| Process pressure □ abs. / □ gauge. |         |         |         |      |
| 0 0                                |         |         |         |      |
| Process temperature:               |         |         |         |      |
| Density:<br>(at process condition) |         |         |         |      |
| Viscosity:                         |         |         |         |      |
| (at process condition)             |         |         |         |      |

### Order Details Sensor (Example: TMU-W004 6010 A 00 K 0 1 0 0 K)

| Model | Wetted materials /<br>Measuring range / P <sub>Nom</sub>                                       | Process connection / Installation length / P <sub>Nom</sub>  | Sensor containment   |  |
|-------|--|--|--|--|
| TMU-  | <b>W004</b> = Stainless steel 316TI /<br>14571 /<br>4 kg/min H <sub>2</sub> /<br>1000 bar      | 6010 = 1/4" NPT (f) / 347 mm / 500 bar<br>6030 = 1/2" NPT (f) / 347 mm / 500 bar<br>4550 = Hofer 7/8" / 347 mm / 500 bar<br>4500 = 6MF 9/16-18 UNF / 347 mm / 1000 bar<br>XXXX = Special, customer specified | $\mathbf{A} = \text{Stainless steel (1.4301)}$ Overpressure blow out, $N_2$ filling nozzle, $N_2$ filled |  |
|       | <b>W006</b> = Stainless steel 316TI / 14571 / 16 kg/min H <sub>2</sub> / 500 bar <sup>2)</sup> | 6010 = 1/4" NPT (f) / 400 mm / 500 bar<br>6030 = 1/2" NPT (f) / 400 mm / 500 bar<br>4550 = Hofer 7/8" / 400 mm / 500 bar<br>4500 = 6MF 9/16-18 UNF / 400 mm / 500 bar<br>XXXX = Special, customer specified  |  |  |

| Heating / Cooling | Transmitter mounting / Process temperature / Electrical connection   | Approvals   |  |
|-------------------|--|---|--|
| 00 = without      | <ul> <li>K = Remote mounted transmitter (IP67) / -50100 °C (-58212 °F) / Connector (Harting Han® R 23) <sup>2)</sup></li> <li>X = Special, customer specified</li> </ul> | 0 = without<br>L = ATEX / IECEx / UKCA<br>II 1/2G Ex ia IIC T2T6 Ga/Gb<br>B = NEPSI<br>Ex ia IIC T2T6 Ga/Gb |  |

| Calibration flow   | Calibration density | Supplementary equipment   | Design            |
|--|---------------------|---|-------------------|
| <ul> <li>1 = Standard, 3-point</li> <li>3 = External lab</li> <li>7 = OIML R139:2018.<br/>Hydrogen <sup>1)</sup></li> <li>X = Special, customer specified</li> </ul> | 0 = without         | <ul> <li>0 = without</li> <li>1 = Certificate of compliance with the order 2.1</li> <li>2 = Test report 2.2</li> <li>B = Inspection certificate 3.1 with material certificate (DIN EN 10204:2004)</li> <li>X = Special, customer specified</li> </ul> | <b>K</b> = Kobold |

<sup>&</sup>lt;sup>1)</sup> Must be used with approved UMC4 transmitter for system approval. <sup>2)</sup> Not for OIML R139:2018. Hydrogen.

### Coriolis Mass Flow Meter Model TMU-W



# Order Details Transmitter (Example: UMC4-E11A00K)

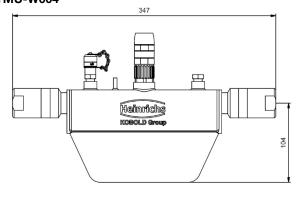
| Model | Mounting / Conduit port opening  | Display / interface board  | Power supply   |
|-------|--|--|--|
| UMC4- | E = remote mount, without junction box, Transmitter with 5 m cable / M20 x 1,5 1)  D = remote mount, with junction box / M20 x 1,5 1)  F = remote mount, via screw terminals, rack mount version / without | 1 = Integral within transmitter<br>housing, for ambient<br>temperature up to 60 °C | <b>1</b> = 90265 V <sub>AC</sub> , 50/60 Hz <sup>3) 4)</sup> <b>2</b> = 1936 V <sub>DC</sub> , 24 V <sub>AC</sub> (+5%20%), 50/60 Hz |

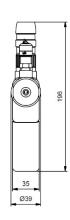
| Outputs   | Approvals  | Type of protection (signal output)  | Design            |
|---|--|---|-------------------|
| A = Analogue output 1: 4 20 mA with HART® Analogue output 2: 4 20 mA Pulse output: passive Status output: passive | 0 = without 2 = ATEX, IECEX II (1)2G Ex d [ia Ga] IIC T4-T3 Gb NEPSI Ex db [ia Ga] IIC T4/T3 Gb terminal compartment Ex d / -2060 °C ³) 3 = ATEX, IECEX II (1)3G Ex ec [ia Ga] IIC T6T3 Gc Rack mount design / -2055 °C ²) | <ul> <li>0 = Without Approval <sup>5)</sup></li> <li>1 = Intrinsically safe     Ex [ia Ga]</li> <li>2 = Not intrinsically safe</li> </ul> | <b>K</b> = Kobold |

In the table are only options listed, which are relevant for the use of the UMC4 transmitter with a TMU-W sensor.

# Dimensions [mm]

# **TMU-W004**



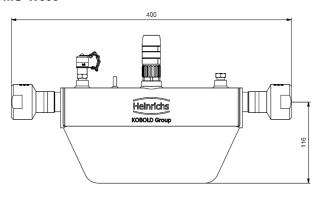


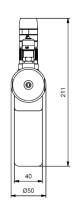
Includes mounting bracket for wall and 2" pipe.
 Only for option F
 Not for option F
 Not for OIML R139:2018 (TMU-W)
 Only for approval "0"



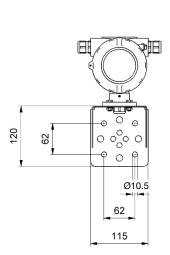
# Dimensions [mm] (continued)

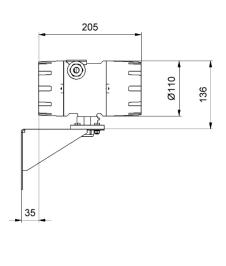
### **TMU-W006**





# **UMC4** (Field housing)





# **UMC4-RM** (Rack mount design)

